

QUARTERLY SUMMARY OF RADIO LISTENING



SURVEY PERIOD ENDING
25th June 2023

PART 1 - UNITED KINGDOM
(INCLUDING CHANNEL ISLANDS AND ISLE OF MAN)



ADULTS AGED 15 AND OVER:
POPULATION 56,348,000



Embargoed
until 00.01 am
3rd August 2023


	Survey Period	Weekly Reach '000	Weekly Reach %	Average Hours per head	Average Hours per listener	Total Hours '000	Share in TSA %
All Radio	Q	49473	88	18.0	20.5	1015733	100.0
All BBC Radio	Q	31680	56	7.8	13.9	439143	43.2
All BBC Radio 15-44	Q	11777	45	3.7	8.1	95582	29.4
All BBC Radio 45+	Q	19903	65	11.3	17.3	343561	49.8
All BBC Network Radio ¹	Q	28808	51	6.8	13.3	381720	37.6
BBC Local Radio	Q	7657	14	1.0	7.5	57423	5.7
All Commercial Radio	Q	39192	70	9.8	14.1	553139	54.5
All Commercial Radio 15-44	Q	18228	70	8.5	12.1	219931	67.6
All Commercial Radio 45+	Q	20964	69	11.0	15.9	333208	48.3
All National Commercial ¹	Q	26748	47	4.7	10.0	267599	26.3
All Local Commercial (National TSA)	Q	27704	49	5.1	10.3	285540	28.1
Other Radio	Q	4612	8	0.4	5.1	23452	2.3

(1) See note on back cover.
For survey periods and other definitions please see back cover.
Please note that the information contained within this quarterly data release has yet to be announced or otherwise made public and as such could constitute relevant information for the purposes of section 118 of FSMA and non-public price sensitive information for the purposes of the Criminal Justice Act 1993. Failure to comply with this embargo could result in prosecution.

Source: "RAJAR/Ipsos/RSMB."

QUARTERLY SUMMARY OF RADIO LISTENING

 SURVEY PERIOD ENDING **25th June 2023** **PART 2 - NATIONAL SERVICES**

 **Embargoed**
until 00.01 am
3rd August 2023


	Survey Period	Adults (15+) Pop'n '000	Weekly Reach '000	Weekly Reach %	Average Hours per head	Average Hours per listener	Total Hours '000	Share in TSA %
All BBC Network Radio ¹	Q	56348	28808	51	6.8	13.3	381720	37.6
BBC Radio 1	Q	56348	7694	14	0.8	6.2	47603	4.7
BBC Radio 1Xtra	H	56348	762	1	0.1	4.3	3285	0.3
BBC Radio 2	Q	56348	13456	24	2.3	9.8	131373	12.9
BBC Radio 3	Q	56348	1703	3	0.2	7.6	12877	1.3
BBC Radio 4 (including 4 Extra)	Q	56348	9308	17	2.1	12.4	115675	11.4
BBC Radio 4	Q	56348	8971	16	1.8	11.6	104051	10.2
BBC Radio 4 Extra	Q	56348	1574	3	0.2	7.4	11624	1.1
BBC Radio 5 live (inc. sports extra)	Q	56348	5600	10	0.6	6.3	35082	3.5
BBC Radio 5 live	Q	56348	5045	9	0.5	5.9	29857	2.9
BBC Radio 5 Sports Extra	Q	56348	1394	2	0.1	3.7	5225	0.5
BBC 6 Music	Q	56348	2669	5	0.5	10.5	28098	2.8
BBC Asian Network UK	H	56348	505	1	0.1	6.6	3350	0.3
BBC World Service	Q	56348	1078	2	0.1	4.7	5026	0.5
All National Commercial ¹	Q	56348	26748	47	4.7	10.0	267599	26.3
Absolute Radio Network ²	H	56348	5431	10	0.7	7.1	38547	3.8
Absolute Radio	Q	56348	2357	4	0.3	7.0	16531	1.6
Absolute Radio 60s	H	56348	146	*	*	4.5	663	0.1
Absolute Radio 70s	H	56348	306	1	*	3.4	1028	0.1

Source: "RAJAR/Ipsos/RSMB."

(1-12) See note on back cover.

QUARTERLY SUMMARY OF RADIO LISTENING

 SURVEY PERIOD ENDING **25th June 2023** **PART 2 - NATIONAL SERVICES**

 **Embargoed**
until 00.01 am
3rd August 2023


	Survey Period	Adults (15+) Pop'n '000	Weekly Reach '000	Weekly Reach %	Average Hours per head	Average Hours per listener	Total Hours '000	Share in TSA %
Absolute 80s	Q	56348	1720	3	0.2	5.0	8639	0.9
Absolute Radio 90s	H	56348	994	2	0.1	4.8	4814	0.5
Absolute Radio 00s	H	56348	286	1	*	4.7	1335	0.1
Absolute Radio 10s	H	56348	144	*	*	1.9	275	*
Absolute Classic Rock	H	56348	844	1	0.1	5.2	4427	0.4
Absolute Radio Country	H	56348	358	1	*	6.7	2403	0.2
Boom Radio	Q	56348	641	1	0.1	10.3	6578	0.6
Capital Brand (UK) ⁶	H	56348	7791	14	0.7	5.3	41146	4.1
Capital Chill	Q	56348	178	*	*	4.5	792	0.1
Capital Dance	Q	56348	1044	2	0.1	3.9	4030	0.4
Capital Network (UK) ²	H	56348	6013	11	0.5	5.1	30367	3.0
Capital XTRA Brand UK ²	H	56348	1706	3	0.1	3.7	6382	0.6
Capital XTRA (UK) ²	H	56348	1448	3	0.1	3.6	5188	0.5
Capital XTRA Reloaded	Q	56348	450	1	*	2.8	1278	0.1
Classic FM	Q	56348	4475	8	0.7	8.5	37942	3.7
GB News Radio	Q	56348	317	1	*	6.8	2164	0.2
Gold Network (UK) ²	H	56348	1817	3	0.2	6.8	12333	1.2
Greatest Hits Network (exc Partners) ²	H	56348	5929	11	0.9	8.2	48334	4.8
Greatest Hits Radio ²	H	56348	5787	10	0.8	8.2	47239	4.7

Source: "RAJAR/Ipsos/RSMB."

(1-12) See note on back cover.

QUARTERLY SUMMARY OF RADIO LISTENING

 SURVEY PERIOD ENDING **PART 2 - NATIONAL SERVICES**
25th June 2023

 **Embargoed**
until 00.01 am
3rd August 2023


	Survey Period	Adults (15+) Pop'n '000	Weekly Reach '000	Weekly Reach %	Average Hours per head	Average Hours per listener	Total Hours '000	Share in TSA %
Heart Brand (UK) ⁹	H	56348	11140	20	1.3	6.8	75575	7.5
Heart 70s	Q	56348	637	1	*	3.9	2459	0.2
Heart 80s	Q	56348	1587	3	0.1	3.9	6171	0.6
Heart 90s	Q	56348	1093	2	0.1	3.7	4078	0.4
Heart 00s	Q	56348	790	1	0.1	3.7	2912	0.3
Heart Dance	Q	56348	1044	2	0.1	4.6	4779	0.5
Heart Network (UK) ²	H	56348	8520	15	1.0	6.5	55420	5.5
Heat	H	56348	474	1	*	3.6	1685	0.2
Hits Radio Brand (exc Partners) ¹¹	H	56348	11390	20	1.8	8.7	99084	9.8
Hits Radio Network (exc Partners) ²	H	56348	6561	12	0.9	7.7	50749	5.0
Hits Radio ²	H	56348	1839	3	0.1	3.2	5964	0.6
Jazz FM	H	56348	534	1	*	3.8	2022	0.2
Kerrang!	H	56348	364	1	*	5.0	1805	0.2
KISS Network ⁵	H	56348	4244	8	0.4	5.0	21038	2.1
KISS Fresh	H	56348	298	1	*	2.7	812	0.1
KISSTORY	Q	56348	2544	5	0.2	4.3	11064	1.1
LBC Brand (UK) ²	H	56348	3106	6	0.5	9.8	30424	3.0
Magic Network ⁸	H	56348	3860	7	0.4	5.5	21279	2.1
Magic at the Musicals	H	56348	158	*	*	5.8	909	0.1

Source: "RAJAR/Ipsos/RSMB."

(1-12) See note on back cover.

QUARTERLY SUMMARY OF RADIO LISTENING

 SURVEY PERIOD ENDING **25th June 2023** **PART 2 - NATIONAL SERVICES**

 **Embargoed**
until 00.01 am
3rd August 2023

	Survey Period	Adults (15+) Pop'n '000	Weekly Reach '000	Weekly Reach %	Average Hours per head	Average Hours per listener	Total Hours '000	Share in TSA %
Magic Chilled	H	56348	376	1	*	3.3	1224	0.1
Magic Soul	H	56348	453	1	*	4.8	2158	0.2
Mellow Magic	H	56348	523	1	*	5.2	2699	0.3
Planet Rock	Q	56348	1227	2	0.2	9.5	11653	1.1
Scala Radio	H	56348	245	*	*	6.3	1543	0.2
Smooth Brand (UK) ⁷	H	56348	5878	10	0.7	7.0	41323	4.1
Smooth Radio Chill	Q	56348	564	1	0.1	5.1	2857	0.3
Smooth Radio Country	Q	56348	376	1	*	5.8	2179	0.2
Smooth Radio Network (UK) ²	H	56348	5141	9	0.6	7.0	36073	3.6
Sunrise Radio National	Y	56348	351	1	*	4.8	1689	0.2
TalkRadio	H	56348	727	1	0.1	6.3	4553	0.5
talkSPORT Network ²	H	56348	3428	6	0.4	6.4	21785	2.2
Times Radio	H	56348	523	1	0.1	7.5	3945	0.4
Virgin Radio Network	H	56348	1971	3	0.2	5.9	11644	1.2
Radio X Brand (UK) ¹²	H	56348	2097	4	0.3	8.2	17142	1.7
Radio X Classic Rock	Q	56348	275	*	*	4.9	1360	0.1
Radio X Network (UK) ²	H	56348	1975	4	0.3	8.3	16421	1.6

Source: "RAJAR/Ipsos/RSMB."

(1-12) See note on back cover.

QUARTERLY SUMMARY OF RADIO LISTENING



SURVEY PERIOD ENDING
25th June 2023

PART 3 - INDIVIDUAL BBC SERVICES



Embargoed
until 00.01 am
3rd August 2023

	Survey Period	Adults (15+) Pop'n '000	Weekly Reach '000	Weekly Reach %	Average Hours per head	Average Hours per listener	Total Hours '000	Share in TSA %
BBC NETWORK RADIO								
BBC Radio 1	Q	56348	7694	14	0.8	6.2	47603	4.7
BBC Radio 1Xtra	H	56348	762	1	0.1	4.3	3285	0.3
BBC Radio 2	Q	56348	13456	24	2.3	9.8	131373	12.9
BBC Radio 3	Q	56348	1703	3	0.2	7.6	12877	1.3
BBC Radio 4 (including 4 Extra)	Q	56348	9308	17	2.1	12.4	115675	11.4
BBC Radio 4	Q	56348	8971	16	1.8	11.6	104051	10.2
BBC Radio 4 Extra	Q	56348	1574	3	0.2	7.4	11624	1.1
BBC Radio 5 live (inc. sports extra)	Q	56348	5600	10	0.6	6.3	35082	3.5
BBC Radio 5 live	Q	56348	5045	9	0.5	5.9	29857	2.9
BBC Radio 5 Sports Extra	Q	56348	1394	2	0.1	3.7	5225	0.5
BBC 6 Music	Q	56348	2669	5	0.5	10.5	28098	2.8
BBC Asian Network UK	H	56348	505	1	0.1	6.6	3350	0.3
BBC World Service	Q	56348	1078	2	0.1	4.7	5026	0.5
NATIONAL REGIONAL								
BBC Radio Scotland	H	4649	867	19	1.3	6.9	5959	7.8
BBC Radio Ulster ³	H	1558	439	28	2.9	10.5	4590	16.2
BBC Radio Wales	H	2628	341	13	1.1	8.5	2895	6.0
BBC Radio Cymru ³	H	2628	110	4	0.5	11.5	1258	2.6

Source: "RAJAR/Ipsos/RSMB."

(1-12) See note on back cover.

QUARTERLY SUMMARY OF RADIO LISTENING



SURVEY PERIOD ENDING
25th June 2023

PART 3 - INDIVIDUAL BBC SERVICES



Embargoed
until 00.01 am
3rd August 2023

	Survey Period	Adults (15+) Pop'n '000	Weekly Reach '000	Weekly Reach %	Average Hours per head	Average Hours per listener	Total Hours '000	Share in TSA %
LOCAL								
BBC Local Radio in England	Q	45957	5539	12	0.9	7.5	41611	5.0
BBC Radio Berkshire	H	986	107	11	0.8	7.7	828	4.5
BBC Radio Bristol	H	946	80	8	0.3	4.0	319	1.9
BBC Radio Cambridgeshire	H	897	84	9	0.5	5.3	448	2.7
BBC Radio Cornwall	H	494	105	21	3.1	14.5	1523	14.2
BBC CWR	H	835	61	7	0.7	10.0	607	4.2
BBC Radio Cumbria	H	426	83	20	1.7	8.9	740	9.4
BBC Radio Derby	H	691	121	18	1.8	10.5	1275	10.5
BBC Radio Devon	H	1050	172	16	1.5	9.1	1573	7.3
BBC Essex	H	1448	160	11	1.3	11.3	1817	6.4
BBC Radio Gloucestershire	H	537	64	12	1.9	15.8	1012	9.2
BBC Hereford & Worcester	H	539	83	15	1.5	9.7	805	7.1
BBC Radio Humberside	H	780	130	17	1.5	8.9	1158	7.5
BBC Radio Kent	H	1759	138	8	0.4	4.5	626	1.6
BBC Radio Lancashire	H	1248	145	12	1.0	8.5	1227	5.9
BBC Radio Leeds	H	1739	184	11	0.8	7.4	1363	4.6
BBC Radio Leicester	H	890	112	13	0.8	6.3	713	5.4
BBC Radio Lincolnshire	H	591	63	11	0.8	7.4	469	4.1

Source: "RAJAR/Ipsos/RSMB."

(1-12) See note on back cover.

QUARTERLY SUMMARY OF RADIO LISTENING



SURVEY PERIOD ENDING
25th June 2023

PART 3 - INDIVIDUAL BBC SERVICES



Embargoed
until 00.01 am
3rd August 2023

	Survey Period	Adults (15+) Pop'n '000	Weekly Reach '000	Weekly Reach %	Average Hours per head	Average Hours per listener	Total Hours '000	Share in TSA %
BBC Radio London	Q	12478	607	5	0.2	5.1	3100	1.6
BBC Radio Manchester	H	2343	190	8	0.6	6.8	1293	3.0
BBC Radio Merseyside	H	1735	218	13	1.6	12.4	2712	8.5
BBC Radio Newcastle	H	1474	186	13	0.9	7.2	1332	5.3
BBC Radio Norfolk	H	921	150	16	1.5	8.9	1341	6.6
BBC Radio Northampton	H	574	101	18	1.7	9.6	969	9.2
BBC Radio Nottingham	H	934	127	14	0.7	5.1	648	3.9
BBC Radio Oxford	H	580	73	13	0.6	5.0	365	3.6
BBC Radio Sheffield	H	1323	176	13	0.9	6.6	1168	4.7
BBC Radio Shropshire	H	441	74	17	1.8	10.7	789	9.3
Total BBC Radio Solent	Y	1909	204	11	0.9	8.0	1623	4.1
BBC Radio Somerset	H	487	66	13	0.7	5.3	347	3.3
BBC Radio Stoke	H	704	123	18	1.5	8.6	1062	8.5
BBC Radio Suffolk	H	632	94	15	1.5	9.8	923	7.2
BBC Radio Sussex and BBC Radio Surrey	H	2703	218	8	0.8	9.8	2139	4.1
BBC Radio Tees	H	803	111	14	0.6	4.6	506	3.3
BBC Three Counties Radio	H	1469	120	8	0.7	8.0	959	3.7
BBC Radio WM	H	2483	156	6	0.2	3.7	581	1.4
BBC Radio Wiltshire/Swindon	H	669	74	11	0.5	4.2	313	2.2

Source: "RAJAR/Ipsos/RSMB."

(1-12) See note on back cover.

QUARTERLY SUMMARY OF RADIO LISTENING



SURVEY PERIOD ENDING
25th June 2023

PART 3 - INDIVIDUAL BBC SERVICES



Embargoed
until 00.01 am
3rd August 2023

	Survey Period	Adults (15+) Pop'n '000	Weekly Reach '000	Weekly Reach %	Average Hours per head	Average Hours per listener	Total Hours '000	Share in TSA %
BBC Radio York	H	602	51	9	0.5	5.5	284	2.4
BBC Radio Guernsey	Y	52	13	25	1.8	7.2	94	10.6
BBC Radio Jersey	Y	93	21	23	2.0	8.6	184	9.9

(1-12) See note on back cover.

Source: "RAJAR/Ipsos/RSMB."

QUARTERLY SUMMARY OF RADIO LISTENING



SURVEY PERIOD ENDING
25th June 2023

PART 4 - NATIONAL COMMERCIAL GROUPS



Embargoed
until 00.01 am
3rd August 2023

	Survey Period	Adults (15+) Pop'n '000	Weekly Reach '000	Weekly Reach %	Average Hours per head	Average Hours per listener	Total Hours '000	Share in TSA %
Bauer Media Audio UK - Total (exc Partners)	H	56348	21329	38	3.5	9.3	198456	19.6
Absolute Radio Network ²	H	56348	5431	10	0.7	7.1	38547	3.8
Absolute Radio	Q	56348	2357	4	0.3	7.0	16531	1.6
Absolute Radio 60s	H	56348	146	*	*	4.5	663	0.1
Absolute Radio 70s	H	56348	306	1	*	3.4	1028	0.1
Absolute 80s	Q	56348	1720	3	0.2	5.0	8639	0.9
Absolute Radio 90s	H	56348	994	2	0.1	4.8	4814	0.5
Absolute Radio 00s	H	56348	286	1	*	4.7	1335	0.1
Absolute Radio 10s	H	56348	144	*	*	1.9	275	*
Absolute Classic Rock	H	56348	844	1	0.1	5.2	4427	0.4
Absolute Radio Country	H	56348	358	1	*	6.7	2403	0.2
Hits Radio Brand (exc Partners) ¹¹	H	56348	11390	20	1.8	8.7	99084	9.8
Greatest Hits Network (exc Partners) ²	H	56348	5929	11	0.9	8.2	48334	4.8
Downtown Country	H	1558	153	10	0.7	7.2	1095	3.9
Greatest Hits Radio	H	56348	5787	10	0.8	8.2	47239	4.7
Greatest Hits Radio (Ayrshire & Dumfries & Galloway) (was West Sound)	Y	398	81	20	2.0	9.9	802	10.9
Greatest Hits Radio (Barnsley)	Y	222	48	22	3.0	13.9	673	15.4
Greatest Hits Radio (Bath & South West)	Y	382	36	9	0.6	6.2	224	2.6
Greatest Hits Radio (Berkshire & North Hampshire)	H	754	75	10	1.1	10.7	804	5.2

Source: "RAJAR/Ipsos/RSMB."

(1-12) See note on back cover.

QUARTERLY SUMMARY OF RADIO LISTENING



SURVEY PERIOD ENDING
25th June 2023

PART 4 - NATIONAL COMMERCIAL GROUPS



Embargoed
until 00.01 am
3rd August 2023

	Survey Period	Adults (15+) Pop'n '000	Weekly Reach '000	Weekly Reach %	Average Hours per head	Average Hours per listener	Total Hours '000	Share in TSA %
Greatest Hits Radio (Black Country & Shropshire)	H	1595	69	4	0.4	8.2	564	2.0
Greatest Hits Radio (Blackpool)	Y	241	34	14	1.2	8.7	290	7.7
Greatest Hits Radio (Bolton)	Y	462	28	6	0.5	7.9	221	2.4
Greatest Hits Radio (Bradford & West Yorkshire)	H	804	95	12	0.8	7.2	683	5.3
Greatest Hits Radio (Bristol & South West)	H	907	132	15	1.1	7.3	961	6.3
Greatest Hits Radio (Bucks Beds & Herts)	H	1189	55	5	0.3	6.4	353	1.6
Greatest Hits Radio (Cambridgeshire)	H	531	26	5	0.2	5.1	133	1.5
Greatest Hits Radio (Cornwall)	Y	521	41	8	0.8	10.3	421	3.6
Greatest Hits Radio (Coventry & Warwickshire)	H	742	37	5	0.3	5.8	217	1.8
Greatest Hits Radio (Cumbria) (was CFM)	Y	255	72	28	2.1	7.3	527	11.3
Greatest Hits Radio (Devon)	Y	274	40	15	1.2	8.3	337	5.4
Greatest Hits Radio (Doncaster)	Y	363	43	12	1.2	9.9	428	7.0
Greatest Hits Radio (Dorset East)	Y	429	26	6	0.5	8.9	229	2.7
Greatest Hits Radio (Dorset West)	Y	193	44	23	2.4	10.3	456	10.6
Greatest Hits Radio (East Midlands)	H	1831	105	6	0.3	6.1	640	2.1
Greatest Hits Radio (East Yorkshire & Northern Lincolnshire)	H	932	87	9	1.1	12.0	1046	5.9
Greatest Hits Radio (Edinburgh & the Lothians & Fife & Falkirk) (was Forth 2)	H	1201	123	10	1.0	9.6	1173	6.5
Greatest Hits Radio (Essex)	H	580	61	11	1.2	11.6	707	6.4
Greatest Hits Radio (Glasgow & the West) (was Clyde 2)	H	1955	238	12	1.0	7.9	1877	5.8

Source: "RAJAR/Ipsos/RSMB."

(1-12) See note on back cover.

QUARTERLY SUMMARY OF RADIO LISTENING



SURVEY PERIOD ENDING
25th June 2023

PART 4 - NATIONAL COMMERCIAL GROUPS



Embargoed
until 00.01 am
3rd August 2023

	Survey Period	Adults (15+) Pop'n '000	Weekly Reach '000	Weekly Reach %	Average Hours per head	Average Hours per listener	Total Hours '000	Share in TSA %
Greatest Hits Radio (Gloucestershire)	Y	413	22	5	0.4	6.8	148	1.7
Greatest Hits Radio (Greater Manchester)	H	2179	199	9	0.8	8.5	1683	4.4
Greatest Hits Radio (Great Yarmouth)	Y	181	54	30	2.2	7.5	405	9.9
Greatest Hits Radio (Harrogate & Yorkshire Dales)	Y	250	35	14	0.9	6.4	224	5.3
Greatest Hits Radio (Herefordshire & Worcestershire)	Y	512	40	8	0.7	8.4	334	3.0
Greatest Hits Radio (Kent)	H	1313	59	5	0.3	7.3	434	1.5
Greatest Hits Radio (Lancashire)	H	975	69	7	0.5	6.9	477	2.7
Greatest Hits Radio (Leeds & West Yorkshire)	H	751	150	20	1.8	9.2	1386	10.7
Greatest Hits Radio (Lincolnshire)	H	917	98	11	1.0	9.0	883	4.8
Greatest Hits Radio (Liverpool)	H	1679	261	16	1.3	8.7	2264	7.1
Greatest Hits Radio (London)	Q	12478	1145	9	0.6	6.3	7227	3.6
Greatest Hits Radio (Northamptonshire)	H	634	40	6	0.5	8.5	344	3.0
Greatest Hits Radio (North Derbyshire)	Y	475	46	10	0.8	8.6	393	4.1
Greatest Hits Radio (North East Scotland) (was Northsound 2)	Y	345	37	11	0.6	5.9	220	3.9
Greatest Hits Radio (Northern Ireland)	H	1558	60	4	0.3	7.3	437	1.5
Greatest Hits Radio (North Norfolk)	Y	80	14	18	1.4	7.9	111	6.1
Greatest Hits Radio (North of Scotland)	Y	258	17	6	0.5	7.0	116	2.4
Greatest Hits Radio (Norwich)	Y	513	79	15	1.1	6.9	548	5.1
Greatest Hits Radio (Peterborough Stamford & Rutland)	H	480	39	8	0.5	6.5	257	2.5

Source: "RAJAR/Ipsos/RSMB."

(1-12) See note on back cover.

QUARTERLY SUMMARY OF RADIO LISTENING



SURVEY PERIOD ENDING
25th June 2023

PART 4 - NATIONAL COMMERCIAL GROUPS



Embargoed
until 00.01 am
3rd August 2023

	Survey Period	Adults (15+) Pop'n '000	Weekly Reach '000	Weekly Reach %	Average Hours per head	Average Hours per listener	Total Hours '000	Share in TSA %
Greatest Hits Radio (Plymouth)	Y	263	36	14	1.4	10.3	371	6.8
Greatest Hits Radio (Rotherham)	Y	216	43	20	3.0	14.7	638	14.4
Greatest Hits Radio (Salisbury)	Y	131	28	21	2.1	9.7	268	9.0
Greatest Hits Radio (Scotland)	H	4621	632	14	1.1	8.2	5156	6.8
Greatest Hits Radio (Scottish Borders & North Northumberland) (was Radio Borders)	Y	112	43	38	3.5	9.2	390	21.5
Greatest Hits Radio (Somerset)	Y	444	57	13	1.3	10.3	592	6.0
Greatest Hits Radio (South Coast)	H	1227	94	8	0.5	6.1	574	2.3
Greatest Hits Radio (South Derbyshire)	H	587	45	8	0.5	6.7	305	3.0
Greatest Hits Radio (South Wales)	H	1653	77	5	0.4	8.5	654	2.3
Greatest Hits Radio (South Yorkshire)	H	544	84	15	1.3	8.2	688	7.0
Greatest Hits Radio (Staffordshire & Cheshire)	H	869	73	8	0.8	9.9	722	4.7
Greatest Hits Radio (Suffolk) (was Hits Radio (Suffolk))	Y	313	17	5	0.5	8.7	143	2.0
Greatest Hits Radio (Surrey & East Hampshire)	H	627	57	9	0.7	8.0	451	4.2
Greatest Hits Radio (Swindon)	Y	279	32	11	0.7	6.4	202	3.7
Greatest Hits Radio (Tayside & Fife) (was Tay 2)	Y	395	26	7	0.7	9.8	259	4.1
Greatest Hits Radio (Teesside)	H	830	75	9	0.7	7.7	581	3.7
Greatest Hits Radio (Tyne & Wear)	H	1522	100	7	0.5	7.4	742	2.8
Greatest Hits Radio (Wakefield)	Y	324	66	20	1.7	8.5	561	8.6
Greatest Hits Radio (Warrington)	Y	292	25	8	0.6	6.9	169	3.4

Source: "RAJAR/Ipsos/RSMB."

(1-12) See note on back cover.

QUARTERLY SUMMARY OF RADIO LISTENING



SURVEY PERIOD ENDING
25th June 2023

PART 4 - NATIONAL COMMERCIAL GROUPS



Embargoed
until 00.01 am
3rd August 2023

	Survey Period	Adults (15+) Pop'n '000	Weekly Reach '000	Weekly Reach %	Average Hours per head	Average Hours per listener	Total Hours '000	Share in TSA %
Greatest Hits Radio (West Midlands)	H	3927	314	8	0.6	7.8	2446	3.7
Greatest Hits Radio (West Norfolk)	Y	194	42	21	1.4	6.7	278	6.3
Greatest Hits Radio (West Sussex)	Y	222	56	25	2.6	10.3	573	12.0
Greatest Hits Radio (Wigan & St Helens)	Y	443	36	8	0.8	10.3	366	4.3
Greatest Hits Radio (York & North Yorkshire)	Y	367	57	15	1.0	6.7	379	5.6
Greatest Hits Radio (Yorkshire Coast)	Y	131	28	21	2.1	9.9	275	9.8
Hits Radio Network (exc Partners) ²	H	56348	6561	12	0.9	7.7	50749	5.0
Hits Radio ²	H	56348	1839	3	0.1	3.2	5964	0.6
Hits Radio (Bournemouth & Poole)	Y	429	25	6	0.3	5.9	148	1.8
Hits Radio (Bristol & South West) (was SAMfm)	H	907	48	5	0.1	2.2	105	0.7
Hits Radio (Cumbria)	Y	255	6	2	*	1.6	10	0.2
Hits Radio (Manchester)	H	2642	266	10	0.5	5.4	1443	2.9
Hits Radio (South Coast)	H	1227	24	2	0.1	4.7	111	0.4
96.4 FM The Wave	Y	478	93	19	1.4	7.3	674	7.7
Radio City	H	1976	238	12	1.0	8.5	2029	5.4
Clyde 1	H	1955	652	33	2.6	7.7	5018	15.5
Cool FM	H	1558	490	31	2.6	8.1	3987	14.1
Downtown Radio	H	1558	292	19	1.6	8.3	2426	8.6
Forth 1	H	1201	361	30	3.0	9.9	3584	19.7

Source: "RAJAR/Ipsos/RSMB."

(1-12) See note on back cover.

QUARTERLY SUMMARY OF RADIO LISTENING



SURVEY PERIOD ENDING
25th June 2023

PART 4 - NATIONAL COMMERCIAL GROUPS



Embargoed
until 00.01 am
3rd August 2023

	Survey Period	Adults (15+) Pop'n '000	Weekly Reach '000	Weekly Reach %	Average Hours per head	Average Hours per listener	Total Hours '000	Share in TSA %
Free Radio (Birmingham)	H	2318	180	8	0.7	8.4	1514	4.0
Free Radio (Black Country & Shropshire)	H	1595	77	5	0.4	8.4	650	2.3
Free Radio (Coventry & Warwickshire)	H	742	110	15	1.3	8.8	969	7.9
Free Radio (Herefordshire & Worcestershire)	Y	512	63	12	0.8	6.9	434	3.9
Gem	H	2495	260	10	0.6	5.8	1504	3.6
Hallam FM	H	1344	298	22	2.3	10.3	3056	12.2
Lincs FM	H	917	225	25	2.7	10.9	2456	13.3
Metro Radio	H	1522	306	20	1.3	6.3	1914	7.3
MFR	Y	258	116	45	3.8	8.4	975	20.2
Northsound 1	Y	345	115	33	2.1	6.4	735	12.9
Pirate FM	Y	521	128	24	2.4	9.7	1240	10.7
Pulse 1	H	1849	119	6	0.3	4.7	558	1.7
Rock FM	H	1615	213	13	1.1	8.5	1807	6.1
Signal One	H	869	147	17	1.5	8.7	1281	8.4
Tay FM	Y	395	119	30	3.1	10.5	1240	19.5
TFM	H	830	107	13	0.9	7.1	757	4.8
Viking FM	H	932	162	17	0.8	4.4	717	4.0
Wave 105	H	1879	418	22	2.4	10.8	4500	11.8
West FM	Y	288	94	33	2.6	8.0	755	14.4

Source: "RAJAR/Ipsos/RSMB."

(1-12) See note on back cover.

QUARTERLY SUMMARY OF RADIO LISTENING



SURVEY PERIOD ENDING
25th June 2023

PART 4 - NATIONAL COMMERCIAL GROUPS



Embargoed
until 00.01 am
3rd August 2023

	Survey Period	Adults (15+) Pop'n '000	Weekly Reach '000	Weekly Reach %	Average Hours per head	Average Hours per listener	Total Hours '000	Share in TSA %
Heat	H	56348	474	1	*	3.6	1685	0.2
Jazz FM	H	56348	534	1	*	3.8	2022	0.2
Kerrang!	H	56348	364	1	*	5.0	1805	0.2
KISS Network ⁵	H	56348	4244	8	0.4	5.0	21038	2.1
KISS	Q	56348	2486	4	0.2	3.9	9751	1.0
KISS (East)	H	2295	175	8	0.4	5.3	933	2.0
KISS (London)	Q	12478	904	7	0.3	4.3	3870	1.9
KISS (West)	H	2583	309	12	0.7	5.9	1818	3.8
KISS Fresh	H	56348	298	1	*	2.7	812	0.1
KISSTORY	Q	56348	2544	5	0.2	4.3	11064	1.1
Magic Network ⁸	H	56348	3860	7	0.4	5.5	21279	2.1
Magic ²	Q	56348	3032	5	0.3	5.1	15401	1.5
Magic (London)	Q	12478	1426	11	0.6	5.4	7741	3.9
Magic at the Musicals	H	56348	158	*	*	5.8	909	0.1
Magic Chilled	H	56348	376	1	*	3.3	1224	0.1
Magic Soul	H	56348	453	1	*	4.8	2158	0.2
Mellow Magic	H	56348	523	1	*	5.2	2699	0.3
Planet Rock	Q	56348	1227	2	0.2	9.5	11653	1.1
Scala Radio	H	56348	245	*	*	6.3	1543	0.2

Source: "RAJAR/Ipsos/RSMB."

(1-12) See note on back cover.

QUARTERLY SUMMARY OF RADIO LISTENING



SURVEY PERIOD ENDING
25th June 2023

PART 4 - NATIONAL COMMERCIAL GROUPS



Embargoed
until 00.01 am
3rd August 2023

	Survey Period	Adults (15+) Pop'n '000	Weekly Reach '000	Weekly Reach %	Average Hours per head	Average Hours per listener	Total Hours '000	Share in TSA %
Total Global Radio (UK)	H	56348	24927	44	4.2	9.5	235645	23.3
Capital Brand (UK) ⁶	H	56348	7791	14	0.7	5.3	41146	4.1
Capital Chill	Q	56348	178	*	*	4.5	792	0.1
Capital Dance	Q	56348	1044	2	0.1	3.9	4030	0.4
Capital Network (UK) ²	H	56348	6013	11	0.5	5.1	30367	3.0
Capital Liverpool ¹⁰	H	1101	131	12	0.5	4.0	530	2.6
Capital London ¹⁰	Q	12478	1582	13	0.6	4.7	7468	3.7
Capital Mid Counties	Y	1120	138	12	0.8	6.1	849	4.4
Capital Mid Counties - North ¹⁰	Y	275	28	10	0.6	6.1	170	3.5
Capital Mid Counties - South ¹⁰	H	845	92	11	0.8	7.1	652	4.6
Capital Midlands	H	5705	848	15	0.9	6.0	5086	5.4
Capital Birmingham ¹⁰	H	2338	366	16	0.8	5.3	1929	5.0
Capital East Midlands ¹⁰	H	2407	367	15	1.0	6.6	2424	6.0
Capital East Midlands - Derbyshire	H	569	66	12	0.7	5.6	371	3.7
Capital East Midlands - Leicestershire	H	842	103	12	0.9	7.7	793	6.4
Capital East Midlands - Nottinghamshire	H	1047	200	19	1.2	6.3	1267	6.7
Capital North East ¹⁰	H	2269	324	14	0.9	6.6	2131	5.3
Capital North West	H	3705	442	12	0.7	5.9	2604	3.8
Capital Lancashire ¹⁰	H	615	48	8	0.4	4.7	229	2.2

Source: "RAJAR/Ipsos/RSMB."

(1-12) See note on back cover.

QUARTERLY SUMMARY OF RADIO LISTENING



SURVEY PERIOD ENDING
25th June 2023

PART 4 - NATIONAL COMMERCIAL GROUPS



Embargoed
until 00.01 am
3rd August 2023

	Survey Period	Adults (15+) Pop'n '000	Weekly Reach '000	Weekly Reach %	Average Hours per head	Average Hours per listener	Total Hours '000	Share in TSA %
Capital Manchester ¹⁰	H	3090	393	13	0.8	6.0	2374	4.1
Capital North West and Wales ¹⁰	H	1055	121	12	0.8	7.0	846	4.1
Capital Scotland ⁴	H	2929	377	13	0.5	3.8	1442	3.1
Capital South	H	1579	142	9	0.5	5.7	809	2.6
Capital Brighton ¹⁰	Y	371	16	4	0.1	2.4	39	0.5
Capital South Coast ¹⁰	H	1208	135	11	0.7	5.9	796	3.2
Capital South Wales ⁴	H	1069	143	13	0.5	3.5	495	2.7
Capital Yorkshire ¹⁰	H	4731	809	17	0.9	5.5	4468	5.1
Capital XTRA Brand UK ²	H	56348	1706	3	0.1	3.7	6382	0.6
Capital XTRA (UK) ²	H	56348	1448	3	0.1	3.6	5188	0.5
Capital XTRA (London)	Q	12478	542	4	0.2	4.2	2271	1.1
Capital XTRA Reloaded	Q	56348	450	1	*	2.8	1278	0.1
Classic FM	Q	56348	4475	8	0.7	8.5	37942	3.7
Gold Network (UK) ²	H	56348	1817	3	0.2	6.8	12333	1.2
Gold Cambridgeshire	H	954	57	6	0.6	9.4	541	3.0
Gold East Midlands	H	3028	104	3	0.2	6.2	649	1.3
Gold London	Q	12478	459	4	0.2	4.4	2001	1.0
Gold Manchester	H	3090	104	3	0.4	10.6	1097	1.9
Heart Brand (UK) ⁹	H	56348	11140	20	1.3	6.8	75575	7.5

Source: "RAJAR/Ipsos/RSMB."

(1-12) See note on back cover.

QUARTERLY SUMMARY OF RADIO LISTENING



SURVEY PERIOD ENDING
25th June 2023

PART 4 - NATIONAL COMMERCIAL GROUPS



Embargoed
until 00.01 am
3rd August 2023

	Survey Period	Adults (15+) Pop'n '000	Weekly Reach '000	Weekly Reach %	Average Hours per head	Average Hours per listener	Total Hours '000	Share in TSA %
Heart 70s	Q	56348	637	1	*	3.9	2459	0.2
Heart 80s	Q	56348	1587	3	0.1	3.9	6171	0.6
Heart 90s	Q	56348	1093	2	0.1	3.7	4078	0.4
Heart 00s	Q	56348	790	1	0.1	3.7	2912	0.3
Heart Dance	Q	56348	1044	2	0.1	4.6	4779	0.5
Heart Network (UK) ²	H	56348	8520	15	1.0	6.5	55420	5.5
Heart East	H	5943	1176	20	1.6	8.1	9485	8.4
Heart Cambridgeshire ¹⁰	H	954	222	23	1.5	6.6	1474	8.1
Heart East Anglia	H	1305	299	23	2.4	10.5	3145	11.3
Heart East Anglia - Norfolk ¹⁰	H	700	199	28	3.4	11.8	2356	15.2
Heart East Anglia - Suffolk ¹⁰	H	605	100	17	1.3	7.9	789	6.4
Heart Essex	H	1448	221	15	1.3	8.4	1855	6.6
Heart Essex - Chelmsford & Southend ¹⁰	H	1138	168	15	1.3	8.6	1449	6.4
Heart Essex - Colchester ¹⁰	Y	201	34	17	1.4	8.1	273	7.5
Heart Essex - Harlow ¹⁰	Y	109	14	13	0.8	6.0	86	4.4
Heart Four Counties	H	2385	435	18	1.3	6.9	3010	7.2
Heart Four Counties - Bedfordshire ¹⁰	Y	357	91	26	1.5	6.0	544	8.5
Heart Four Counties - Beds/Bucks/Herts ¹⁰	H	782	130	17	1.4	8.7	1132	8.1
Heart Four Counties - 96.6 FM Hertfordshire ⁴	H	736	39	5	0.5	9.9	388	3.1

Source: "RAJAR/Ipsos/RSMB."

(1-12) See note on back cover.

QUARTERLY SUMMARY OF RADIO LISTENING



SURVEY PERIOD ENDING
25th June 2023

PART 4 - NATIONAL COMMERCIAL GROUPS



Embargoed
until 00.01 am
3rd August 2023

	Survey Period	Adults (15+) Pop'n '000	Weekly Reach '000	Weekly Reach %	Average Hours per head	Average Hours per listener	Total Hours '000	Share in TSA %
Heart Four Counties - Milton Keynes ¹⁰	Y	281	54	19	0.9	4.8	255	5.7
Heart Four Counties - Northamptonshire ¹⁰	H	634	143	23	1.5	6.4	919	7.9
Heart London ¹⁰	Q	12478	1778	14	0.8	5.4	9675	4.8
Heart North East ¹⁰	H	2326	302	13	0.9	6.8	2053	5.0
Heart North Wales ⁴	H	729	89	12	1.2	9.6	857	5.8
Heart North West Group	H	6191	731	12	0.9	7.3	5331	4.7
Heart North Lancs & Cumbria	Y	286	64	22	1.4	6.3	404	8.4
Heart North West ¹⁰	H	5907	669	11	0.8	7.3	4853	4.5
Heart Scotland	H	2897	346	12	0.5	4.5	1562	3.4
Heart Scotland East ¹⁰	H	1231	113	9	0.4	4.7	537	2.9
Heart Scotland West ¹⁰	H	1666	232	14	0.6	4.4	1025	3.7
Heart South	H	6277	1353	22	1.5	7.0	9517	7.5
Heart Kent ¹⁰	H	1314	286	22	1.6	7.2	2052	7.0
Heart Solent	H	1901	355	19	1.1	5.9	2100	5.4
Heart Solent - Dorset ¹⁰	H	641	126	20	1.1	5.5	694	5.5
Heart Solent - Hampshire ¹⁰	H	1260	229	18	1.1	6.1	1406	5.4
Heart Sussex	H	1448	303	21	1.5	7.0	2134	7.5
Heart Sussex - North ¹⁰	Y	301	28	9	0.5	5.8	163	3.0
Heart Sussex - South ¹⁰	H	1146	269	23	1.7	7.1	1906	8.3

Source: "RAJAR/Ipsos/RSMB."

(1-12) See note on back cover.

QUARTERLY SUMMARY OF RADIO LISTENING



SURVEY PERIOD ENDING
25th June 2023

PART 4 - NATIONAL COMMERCIAL GROUPS



Embargoed
until 00.01 am
3rd August 2023

	Survey Period	Adults (15+) Pop'n '000	Weekly Reach '000	Weekly Reach %	Average Hours per head	Average Hours per listener	Total Hours '000	Share in TSA %
Heart Thames Valley	H	1613	409	25	2.0	7.9	3232	10.6
Heart Thames Valley - Berks & N.Hants ¹⁰	H	845	242	29	2.1	7.4	1793	10.6
Heart Thames Valley - Oxfordshire ¹⁰	H	768	167	22	1.9	8.6	1439	10.6
Heart South Wales ¹⁰	H	1931	403	21	1.7	8.0	3214	9.4
Heart West	H	3985	897	23	1.5	6.5	5804	7.2
Heart South West	H	1544	326	21	1.6	7.5	2445	7.6
Heart South West - Cornwall ¹⁰	Y	464	106	23	1.3	5.7	606	5.8
Heart South West - Exeter ¹⁰	Y	343	55	16	0.8	4.9	270	4.3
Heart South West - North Devon ¹⁰	Y	165	45	27	2.8	10.1	454	13.6
Heart South West - Plymouth & South Hams ¹⁰	Y	353	91	26	1.7	6.6	602	8.1
Heart South West - Torbay ¹⁰	Y	220	53	24	1.5	6.0	320	6.4
Heart West Country	H	2441	571	23	1.4	5.9	3359	7.0
Heart West Country - Bristol/Weston & Bath ¹⁰	H	995	227	23	1.2	5.4	1225	6.9
Heart West Country - Gloucestershire ¹⁰	Y	458	102	22	1.9	8.5	865	9.0
Heart West Country - Somerset ¹⁰	Y	442	116	26	1.6	6.0	698	7.3
Heart West Country - Wiltshire ¹⁰	Y	546	106	19	1.4	7.1	750	6.6
Heart West Midlands ¹⁰	H	3968	560	14	0.8	5.9	3318	4.9
Heart Yorkshire ⁴	H	3248	439	14	0.8	5.8	2525	4.3
LBC Brand (UK) ²	H	56348	3106	6	0.5	9.8	30424	3.0

Source: "RAJAR/Ipsos/RSMB."

(1-12) See note on back cover.

QUARTERLY SUMMARY OF RADIO LISTENING



SURVEY PERIOD ENDING
25th June 2023

PART 4 - NATIONAL COMMERCIAL GROUPS



Embargoed
until 00.01 am
3rd August 2023

	Survey Period	Adults (15+) Pop'n '000	Weekly Reach '000	Weekly Reach %	Average Hours per head	Average Hours per listener	Total Hours '000	Share in TSA %
LBC (UK)	H	56348	2549	5	0.5	10.8	27507	2.7
LBC London	Q	12478	1413	11	1.2	11.0	15596	7.8
LBC News (UK)	H	56348	912	2	0.1	3.2	2917	0.3
LBC News (London) ¹⁰	Q	12478	431	3	0.1	3.3	1422	0.7
Smooth Brand (UK) ⁷	H	56348	5878	10	0.7	7.0	41323	4.1
Smooth Radio Chill	Q	56348	564	1	0.1	5.1	2857	0.3
Smooth Radio Country	Q	56348	376	1	*	5.8	2179	0.2
Smooth Radio Network (UK) ²	H	56348	5141	9	0.6	7.0	36073	3.6
Smooth Radio Devon	H	1103	66	6	0.4	6.8	448	1.9
Smooth Radio East Anglia	H	1305	78	6	0.5	8.0	623	2.2
Smooth Radio East Midlands ⁴	H	3267	453	14	1.0	7.5	3405	6.1
Smooth Radio Essex	H	1448	78	5	0.4	7.8	606	2.2
Smooth Radio Kent	H	1314	82	6	0.3	4.8	396	1.4
Smooth Radio Lake District ¹⁰	Y	53	9	17	1.2	6.7	62	6.3
Smooth Radio London ¹⁰	Q	12478	931	7	0.4	5.7	5290	2.7
Smooth Radio North East ⁴	H	2326	461	20	1.8	9.2	4260	10.3
Smooth Radio North West ⁴	H	5907	957	16	1.3	7.9	7599	7.0
Smooth Radio North West and Wales	H	1055	77	7	0.5	7.3	564	2.7
Smooth Radio Scotland ⁴	H	1893	358	19	1.1	5.9	2131	6.9

Source: "RAJAR/Ipsos/RSMB."

(1-12) See note on back cover.

QUARTERLY SUMMARY OF RADIO LISTENING



SURVEY PERIOD ENDING
25th June 2023

PART 4 - NATIONAL COMMERCIAL GROUPS



Embargoed
until 00.01 am
3rd August 2023

	Survey Period	Adults (15+) Pop'n '000	Weekly Reach '000	Weekly Reach %	Average Hours per head	Average Hours per listener	Total Hours '000	Share in TSA %
Smooth Radio Solent	H	1901	96	5	0.5	9.0	873	2.3
Smooth Radio South Wales	H	1069	70	7	0.5	7.8	546	3.0
Smooth Radio Sussex	H	1484	82	6	0.3	5.2	426	1.4
Smooth Radio Thames Valley	H	1613	56	3	0.1	4.0	225	0.7
Smooth Radio Three Counties	H	1636	68	4	0.2	4.3	294	1.1
Smooth Radio West Country	H	2441	116	5	0.3	6.8	796	1.6
Smooth Radio West Midlands ⁴	H	3968	513	13	0.9	6.9	3522	5.2
Radio X Brand (UK) ¹²	H	56348	2097	4	0.3	8.2	17142	1.7
Radio X Classic Rock	Q	56348	275	*	*	4.9	1360	0.1
Radio X Network (UK) ²	H	56348	1975	4	0.3	8.3	16421	1.6
Radio X London	Q	12478	453	4	0.3	7.7	3490	1.7
Radio X Manchester	H	3090	231	7	0.5	6.5	1497	2.6
Total News Broadcasting	H	56348	6374	11	0.8	6.9	44113	4.4
News Broadcasting National Network	H	56348	6139	11	0.7	6.8	41927	4.1
News Broadcasting Speech Network	H	56348	4428	8	0.5	6.8	30283	3.0
TalkRadio	H	56348	727	1	0.1	6.3	4553	0.5
talkSPORT Network ²	H	56348	3428	6	0.4	6.4	21785	2.2
talkSPORT	H	56348	3221	6	0.4	6.4	20684	2.0
talkSPORT2	H	56348	406	1	*	2.7	1101	0.1

Source: "RAJAR/Ipsos/RSMB."

(1-12) See note on back cover.

QUARTERLY SUMMARY OF RADIO LISTENING



SURVEY PERIOD ENDING
25th June 2023

PART 4 - NATIONAL COMMERCIAL GROUPS



Embargoed
until 00.01 am
3rd August 2023

	Survey Period	Adults (15+) Pop'n '000	Weekly Reach '000	Weekly Reach %	Average Hours per head	Average Hours per listener	Total Hours '000	Share in TSA %
Times Radio	H	56348	523	1	0.1	7.5	3945	0.4
Virgin Radio Network	H	56348	1971	3	0.2	5.9	11644	1.2
Virgin Radio	H	56348	1438	3	0.2	6.3	9089	0.9
Virgin Radio 80s Plus	H	56348	144	*	*	3.1	451	*
Virgin Radio Anthems	H	56348	317	1	*	3.6	1136	0.1
Virgin Radio Chilled	H	56348	349	1	*	2.8	968	0.1
U105 (Greater Belfast)	H	940	228	24	2.1	8.5	1937	11.4
U105 (Outside Belfast)	Y	618	32	5	0.3	6.0	194	1.7
Sunrise Radio National	Y	56348	351	1	*	4.8	1689	0.2
Sunrise Radio London	Y	12478	159	1	0.1	4.5	720	0.4

(1-12) See note on back cover.

Source: "RAJAR/Ipsos/RSMB."

QUARTERLY SUMMARY OF RADIO LISTENING



SURVEY PERIOD ENDING
25th June 2023

PART 5 - LOCAL COMMERCIAL GROUPS AND INDIVIDUAL SERVICES



Embargoed
until 00.01 am
3rd August 2023

	Survey Period	Adults (15+) Pop'n '000	Weekly Reach '000	Weekly Reach %	Average Hours per head	Average Hours per listener	Total Hours '000	Share in TSA %
All Local Commercial Radio (ILR)	Q	56213	27696	49	5.1	10.3	285532	28.2
Boom Radio	Q	56348	641	1	0.1	10.3	6578	0.6
Central FM	Y	219	44	20	1.6	8.2	357	9.1
Communicorp UK	H	19929	3064	15	1.1	7.1	21735	6.2
Capital Scotland	H	2929	377	13	0.5	3.8	1442	3.1
Capital South Wales	H	1069	143	13	0.5	3.5	495	2.7
Heart Four Counties - 96.6 FM Hertfordshire	H	736	39	5	0.5	9.9	388	3.1
Heart North Wales	H	729	89	12	1.2	9.6	857	5.8
Heart Yorkshire	H	3248	439	14	0.8	5.8	2525	4.3
Smooth Radio East Midlands	H	3267	453	14	1.0	7.5	3405	6.1
Smooth Radio North East	H	2326	461	20	1.8	9.2	4260	10.3
Smooth Radio North West	H	5907	957	16	1.3	7.9	7599	7.0
XS Manchester	H	3090	144	5	0.2	5.3	764	1.3
CountryLine Radio (was Chris Country Radio)	H	12478	48	*	*	3.7	178	0.1
DCT (Total)	Y	3511	178	5	0.4	6.9	1235	2.1
Kingdom FM	Y	295	57	19	1.3	6.8	390	8.3
Original 106 (Aberdeen)	Y	345	75	22	1.8	8.2	614	10.8
Pure Radio Scotland (Total)	Y	3490	47	1	0.1	4.9	231	0.4
Pure Radio Scotland (Aberdeen)	Y	345	4	1	0.1	4.3	19	0.3

Source: "RAJAR/Ipsos/RSMB."

(1-12) See note on back cover.

QUARTERLY SUMMARY OF RADIO LISTENING



SURVEY PERIOD ENDING
25th June 2023

PART 5 - LOCAL COMMERCIAL GROUPS AND INDIVIDUAL SERVICES



Embargoed
until 00.01 am
3rd August 2023

	Survey Period	Adults (15+) Pop'n '000	Weekly Reach '000	Weekly Reach %	Average Hours per head	Average Hours per listener	Total Hours '000	Share in TSA %
Pure Radio Scotland (Central)	H	2929	33	1	0.1	4.5	150	0.3
Pure Radio Scotland (Tayside)	Y	215	13	6	0.3	5.0	64	1.9
Total Dee Radio Group	Y	3775	59	2	0.1	3.4	202	0.3
Cheshire's Silk 106.9	Y	198	14	7	0.2	2.7	38	1.0
Chester's Dee 106.3 (Dee on DAB)	Y	206	11	5	0.4	6.7	75	2.0
Love 80s Liverpool	Y	1027	10	1	*	3.6	38	0.2
Love 80s Manchester	Y	2342	23	1	*	2.2	51	0.1
Total Radio Essex	H	1335	94	7	0.6	8.2	770	2.9
Radio Essex	H	749	44	6	0.6	9.6	422	2.8
Radio Essex DAB	Y	1334	68	5	0.3	5.6	381	1.4
3FM	Y	67	23	34	3.2	9.3	211	15.4
Fosse 107	Y	371	8	2	0.1	6.0	47	0.7
Fun Kids (London)	H	12478	74	1	*	3.0	226	0.1
GB News Radio	Q	56348	317	1	*	6.8	2164	0.2
IOW Radio	Y	124	37	30	2.4	8.0	296	11.3
Total JACK	H	570	57	10	0.6	5.7	326	3.3
106 JACKfm (Oxford)	H	570	56	10	0.5	5.2	291	2.9
JACK 2 Hits	Y	569	5	1	*	1.5	8	0.1
JACK 3 Chill	H	570	8	1	0.1	4.1	33	0.3

Source: "RAJAR/Ipsos/RSMB."

(1-12) See note on back cover.

QUARTERLY SUMMARY OF RADIO LISTENING



SURVEY PERIOD ENDING
25th June 2023

PART 5 - LOCAL COMMERCIAL GROUPS AND INDIVIDUAL SERVICES



Embargoed
until 00.01 am
3rd August 2023

	Survey Period	Adults (15+) Pop'n '000	Weekly Reach '000	Weekly Reach %	Average Hours per head	Average Hours per listener	Total Hours '000	Share in TSA %
KMFM Group	H	1313	191	15	0.9	6.4	1221	4.2
KMFM East	H	605	88	14	1.0	7.1	627	4.5
KMFM West	H	708	103	15	0.8	5.8	594	3.8
Lyca Group	Y	12478	162	1	0.1	5.6	910	0.5
1458 Lyca Radio	Y	12478	113	1	*	5.3	606	0.3
Lyca Gold (surveyed as 1035 Dilse Radio)	Y	12478	71	1	*	4.3	304	0.2
Radio Mansfield 103.2	Y	168	27	16	1.3	7.8	210	6.4
Manx Radio	Y	67	28	42	4.4	10.4	295	21.5
Mi-Soul	H	12478	173	1	0.1	4.5	777	0.4
More Radio Total	H	475	68	14	1.1	7.9	541	5.4
More Radio East	Y	373	47	13	1.4	11.3	531	6.6
More Radio West	Y	102	12	12	0.9	7.4	90	4.1
Nation Broadcasting Group	H	21473	664	3	0.2	5.2	3430	0.9
106.3 Bridge FM	Y	135	19	14	1.2	8.5	159	8.9
Radio Carmarthenshire	Y	142	20	14	1.0	7.0	138	4.7
Dragon Radio Wales	Y	2628	51	2	0.1	5.8	297	0.6
Easy Radio South	H	1227	20	2	0.2	9.4	191	0.8
Easy Radio Wales Total	H	1653	15	1	0.1	7.4	113	0.4
Easy Radio SE Wales	H	1069	3	*	*	3.9	10	0.1

Source: "RAJAR/Ipsos/RSMB."

(1-12) See note on back cover.

QUARTERLY SUMMARY OF RADIO LISTENING



SURVEY PERIOD ENDING
25th June 2023

PART 5 - LOCAL COMMERCIAL GROUPS AND INDIVIDUAL SERVICES



Embargoed
until 00.01 am
3rd August 2023

	Survey Period	Adults (15+) Pop'n '000	Weekly Reach '000	Weekly Reach %	Average Hours per head	Average Hours per listener	Total Hours '000	Share in TSA %
Easy Radio Wales	H	585	13	2	0.2	8.1	103	1.0
Nation Radio East Yorkshire	Y	477	43	9	0.7	8.1	344	3.7
Nation Radio Scotland Total	H	3094	95	3	0.2	6.2	586	1.2
Nation Radio Scotland (East)	H	1201	16	1	*	1.2	20	0.1
Nation Radio Scotland (West)	H	1893	79	4	0.3	7.2	566	1.8
Nation Radio South	Y	2223	119	5	0.3	4.8	577	1.3
Nation Radio Suffolk	Y	313	22	7	0.6	8.6	188	2.7
Nation Radio UK	H	12478	129	1	*	1.0	133	0.1
Nation Radio Wales	H	1766	130	7	0.4	5.8	750	2.4
102.5 Radio Pembrokeshire	Y	103	19	18	1.1	6.0	112	5.4
Sun FM Radio	Y	268	28	11	0.8	7.7	218	4.8
Panjab Radio	Y	12478	113	1	0.1	8.5	959	0.5
Premier Christian Radio	Q	12478	57	*	*	5.5	317	0.2
Q Radio	H	1558	284	18	1.1	6.2	1766	6.2
Radio Exe	Y	563	34	6	0.5	7.6	263	2.3
Star Radio Cambridge	Y	553	33	6	0.4	6.3	204	2.0
Time FM 107.5	Y	493	14	3	0.2	6.7	94	1.5
Tindle Radio Group	Y	145	77	53	5.3	9.9	765	27.8
Channel 103 FM	Y	93	50	54	5.3	10.0	497	26.7

Source: "RAJAR/Ipsos/RSMB."

(1-12) See note on back cover.

QUARTERLY SUMMARY OF RADIO LISTENING



SURVEY PERIOD ENDING
25th June 2023

PART 5 - LOCAL COMMERCIAL GROUPS AND INDIVIDUAL SERVICES



Embargoed
until 00.01 am
3rd August 2023

	Survey Period	Adults (15+) Pop'n '000	Weekly Reach '000	Weekly Reach %	Average Hours per head	Average Hours per listener	Total Hours '000	Share in TSA %
Island FM 104.7	Y	52	27	52	5.2	9.9	268	30.2
The Voice	Y	165	12	8	0.7	9.4	117	3.5

(1-12) See note on back cover.

Source: "RAJAR/Ipsos/RSMB."

QUARTERLY SUMMARY OF RADIO LISTENING



SURVEY PERIOD ENDING
25th June 2023

PART 6 - DEMOGRAPHIC ANALYSIS



Embargoed
until 00.01 am
3rd August 2023

	Survey Period	Adults (15+) Pop'n '000	Weekly Reach '000	Weekly Reach %	Average Hours per head	Average Hours per listener	Total Hours '000	Share in TSA %
ALL COMMERCIAL 15+	Q	56348	39192	70	9.8	14.1	553139	54.5
Children 10-14	Q	4146	2759	67	4.0	6.0	16543	57.1
15-24	Q	7951	4837	61	5.4	8.9	43148	70.7
25-44	Q	17998	13391	74	9.8	13.2	176783	66.9
45-64	Q	17412	13220	76	12.6	16.6	219858	55.6
65+	Q	12987	7744	60	8.7	14.6	113350	38.4
Main Shoppers	Q	49390	34565	70	10.1	14.4	498755	53.5
Main Shoppers with children	Q	13061	10058	77	11.0	14.3	143469	65.4
ABC1	Q	31480	21849	69	8.6	12.3	269192	48.7
C2DE	Q	24868	17343	70	11.4	16.4	283947	61.3
ALL BBC 15+	Q	56348	31680	56	7.8	13.9	439143	43.2
Children 10-14	Q	4146	2140	52	2.7	5.2	11119	38.4
15-24	Q	7951	2855	36	2.0	5.6	15918	26.1
25-44	Q	17998	8922	50	4.4	8.9	79664	30.1
45-64	Q	17412	10906	63	9.6	15.4	167783	42.5
65+	Q	12987	8997	69	13.5	19.5	175778	59.5
Main Shoppers	Q	49390	28651	58	8.3	14.4	412191	44.2
Main Shoppers with children	Q	13061	6945	53	5.4	10.2	71102	32.4
ABC1	Q	31480	19747	63	8.7	13.9	273912	49.6
C2DE	Q	24868	11933	48	6.6	13.8	165230	35.7

Source: "RAJAR/Ipsos/RSMB."

(1-12) See note on back cover.

QUARTERLY SUMMARY OF RADIO LISTENING

DEFINITIONS	
(1)	Audiences in local analogue areas excluded from 'All BBC Network Radio' and 'All National Commercial' totals.
(2)	National groups that are a combination of analogue and digital broadcast.
(3)	Audience to 'Opt-out' services included.
(4)	Station owned by Communicorp Group Limited and includes listening to the national station.
(5)	Includes Kisstory and Kiss Fresh.
(6)	Includes Capital Network (UK), Capital XTRA (UK), Capital XTRA Reloaded, Capital Chill & Capital Dance.
(7)	Includes Smooth Radio Network (UK), Smooth Radio Chill & Smooth Radio Country.
(8)	Includes Magic Chilled, Mellow Magic, Magic Soul & Magic at the Musicals.
(9)	Includes Heart Network (UK), Heart 70s, 80s, 90s & Heart Dance.
(10)	Includes listening to the national station.
(11)	Includes Greatest Hits Network and Hits Radio Network.
(12)	Includes Radio X Classic Rock, Radio X London, Radio X Manchester

AREAS	
United Kingdom (Parts 1 and 6)	(including Channel Islands and Isle of Man)
Editorial Areas (Part 3)	BBC stations' defined service areas
Total Survey Areas (Parts 4 and 5)	Commercial stations' defined marketing areas
In Part 1 'BBC Local/Regional' and 'All Local Commercial' include listening to local stations outside their own Editorial/Total Survey Areas.	In Parts 3 and 5 'BBC Local Radio' and 'All Local Commercial Radio' are based on the net Editorial/Total Survey Area of the individual services making up the network.

SURVEY PERIODS		
Code	Fieldwork Dates	Sample size* (No. of diaries)
Q	3 rd April 2023 – 25 th June 2023	33,604
H	2 nd January 2023 – 25 th June 2023	66,681
Y	27 th June 2022 – 25 th June 2023	133,898

UNIQUE SAMPLE		
Code	Fieldwork Dates	Unique Sample
Q	3 rd April 2023 – 25 th June 2023	22,120

TERMS	
Weekly reach	The number in thousands or as a percentage of the UK/area adult population who listen to a station for at least 5 minutes in the course of an average week
Average hours	The total hours of listening to a station during the course of a week, averaged: per head – across the total adult population of the UK/area per listener – across all those listening to the station for at least 5 minutes
Total hours	The overall number of hours of adult listening to a station in the UK/area in an average week
Share in TSA	The percentage of total listening time accounted for by a station in the UK/area in an average week

please note that Sample Sizes refer to the number of diaries rather than participants, and includes panellists who may contribute up to 3 diaries per Quarter.